30", FREEZER, 0FZ Model

BUILT-IN

CLASSIC® SERIE







FEATURES

- Made in Italy.
- Aisi 304 stainless steel body.
- Aluminium interior finish
- Antibacterial stainless steel interior.
- Provent ventilation system encourages uniform distribution of cold air in all fridge compartments by laterally circulation air.
- Equilance: dual movemenet patented hinge with self balancing movement ensures stability and resistance.
- Optiview: multi LED light array (top and side interior) provides brilliant illumination to the entire interior.
- Soft close door and drawers in all compartments
- Smart touch TFT display
- Acoustic and visual signals
- Total no frost 100% automatic system
- Variable speed compressors mainteins precision temperature control with low vibration.
- Sabbath mode
- Front and rear adjustable feet up to 25 mm.
- One indipendent climatic zone.
- \bullet Tempered glass shelves with aluminium profiles.
- Crisper drawers for multi use preservazion solution.
 Antibacterial stainless steel interior & rounded courners promoting hygiene and easy cleaning.
- Deep capacity within a standard depth is achieved by a side mounted evaporators, wich leaves grater interior space.
- Full range of models and configurations (18", 24", 30" and 36"). Can easily be combined and configured with other Fhiaba fridge, freezer, wine cellar models to fit your kitchen needs.

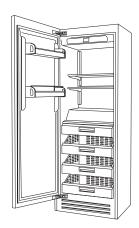
GENERAL PROPERTIES			
Reversible door	NO		
Equilance	YES		
SoftClosing Runner	NO		
Low vibration	YES		
Optieview (LED light spots)	YES		
Shelves	3		
Slide-out shelves	NO		
Type of shelves	GLASS		
Door Bins	2		
Fridge drawers type			
Fresco/LowTemp Drawers			
Bottom drawers	4		
Full Extension shelves 90° door opening	NO NO		
Full Extension drawers 90° door opening	YES		
Defrost Process	AUTOMATIC		
Ice maker with water filter	YES		
Door Open Alarms	YES		
Humidity control	NO		
Active carbon filter	NO NO		
Air filter control	NO NO		
Shopping Fridge	NO NO		
Shopping Freezer	YES		
Power Failure Function	YES		


30", FREEZER, 0FZ Model

BUILT-IN

CLASSIC® SERIE

PRODUCT DETAIL







freezer

D = door

 \mathbf{M} = separate microclimates

Fhaba

CAPACITY			
Capacity (cbf)	16.87		
Compartment 1 / Upper wine cellar capacity (bottles)			
Compartment 2 / Lower wine cellar capacity (bottles)			
Compartment 3 / Bottom wine cellar capacity (bottles)	_		
TECHNICAL DETAILS			
Absorbed power (W)			
Total absorbed current (A)	2.5		
Voltage (V)	115		
Frequency (Hz)	60		
Power Cord Length (in)	78" 3/4		
Plug Type	3-prong (15 Amp)		
Climatic class	SN/T		
Refrigerant (gas)	R600a		
Water connection / female attachment	3/4" NPT (1/4" elbow adapter)		
EFFICIENCY			
Estimated Yearly Electricity Use	598		

DIMENSIONS & WEIGHT			
Height of the product (closed weels) (in)	83" 1/2 (2120 mm)		
Adjustable feet height (in)	1" (25 mm)		
Width of the product (in)	30" (760 mm)		
Depth of Product without handle (in)	25" (635 mm)		
Wall cavity height (in)	84" (2134 mm)		
Wall cavity width (in)	30" (762 mm)		
Wall cavity depth (in)	min 25" (630 mm)		
Net Weight (lbs)	368 (167 kg)		
Gross Weight (lbs)	414 (188 kg)		
TEMPERATURE RANGES			
Climatic compartments	4		
ound to compartments	1		
Compartment 1 / Upper temperature (°F)	from -13 to -23		
<u> </u>	· ·		
Compartment 1 / Upper temperature (°F)	· ·		
Compartment 1 / Upper temperature (°F) Compartment 2 / Middle temperature (°F)	from -13 to -23		
Compartment 1 / Upper temperature (°F) Compartment 2 / Middle temperature (°F) Low temp zone	from -13 to -23		
Compartment 1 / Upper temperature (°F) Compartment 2 / Middle temperature (°F) Low temp zone Compartment 3 / Low temperature (°F)	from -13 to -23		

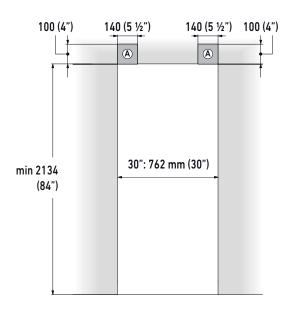
30", FREEZER, OFZ Model

BUILT-IN

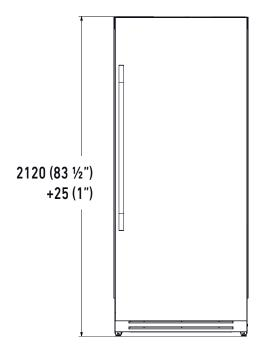
CLASSIC® SERIE

PRODUCT SPECIFICATIONS AND DIMENSIONS



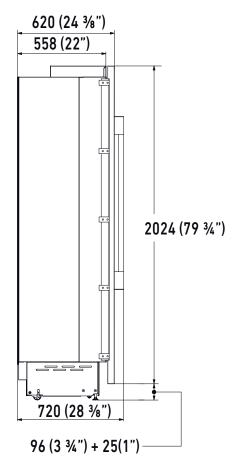


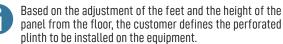
FRONT VIEW



For installation specifications, please consult with Fhiaba. For optimum installation, we recommend using the actual product as the best guide.

SIDE VIEW





30", FREEZER, 0FZ Model

BUILT-IN

CLASSIC® SERIE

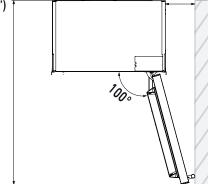
PRODUCT SPECIFICATIONS AND DIMENSIONS

TOP VIEWS,

Door swing clearance

Minimum distance from the wall (hinge side)

30" model: 1336 mm (52 %")

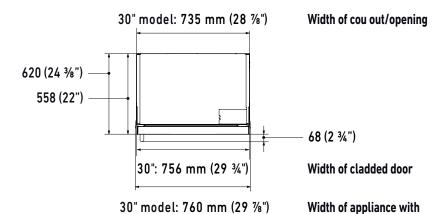


30" model: 103 mm (4 1/8")

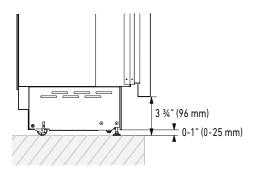
mounting brackets installed

(effective width)

Fhaha



PLINTH SIZE

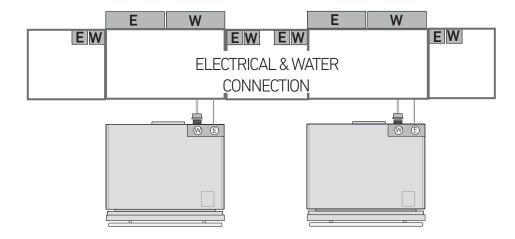


30", FREEZER, 0FZ Model BUILT-IN

CLASSIC® SERIE

PRODUCT SPECIFICATIONS AND DIMENSIONS

Electrical and Water connection





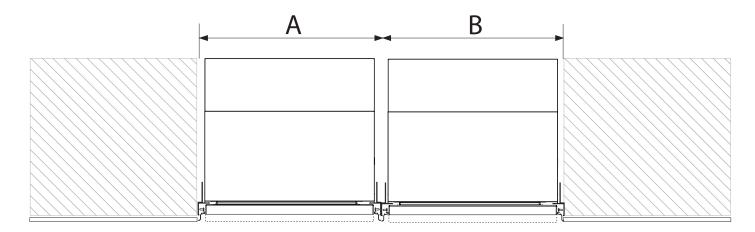
30", FREEZER, 0FZ Model BUILT-IN

CLASSIC® SERIE

INSTALLATION INFORMATION



Niche dimensions for combined installation



	A				
		18"	24"	30"	36"
В	18"	36"(914mm)	42"(1067mm)	48"(1220mm)	54"(1372mm)
	24"	42"(1067mm)	48"(1220mm)	54"(1372mm)	60"(1520mm)
	30"	48"(1220mm)	54"(1372mm)	60"(1520mm)	66"(1676mm)
	36"	54"(1372mm)	60"(1524mm)	66"(1676mm)	72"(1829mm)

ACCESSORIES

- Stainless steel sides panels
- Ice maker with water filter
- Water filtration system
- Joining kit
- Stainless steel portal for freestanding
- Extra lenght anti-tipping kit
- Anticondensation kit
- Cleaning kit
- Water filter cartridge
- FLD Fhiaba Link Device
- 90° Door stop



For installation specifications, please consult with Fhiaba. For optimum installation, we recommend using the actual product as the best guide.

