# 90 cm, FRIDGE AND FREEZER, 1T Model BUILT-IN

**DESIGNER® SERIE** 







#### **FEATURES**

- Made in Italy
- TriMode™: Total Flexibility, make the bottom drawer a refrigerator, fresh food space, or freezer with the control menu
- OptiView™: OptiView LED lights
- EventLift™: Easily rearrange the shelving without removal using the EvenLift system
- ProVent™: Uniform air circulation maintains consistent temperatures throughout the appliance resulting in better food preservation
- Antibacterial Stainless Steel Interiors Drawers: Achieve the highest food quality by storing food in the stainless steel interior drawer that shields against the spread of bacteria
- Total No Frost: Temperature control helping mitigate cooling loss when opening the refrigerator door. No more frost buildup that requires defrosting

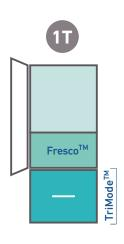
GENERAL PROPERTIES	
Equilance Hinge	YES
Soft-Closing Glides	YES
Low Vibration	YES
OptiView (Led Light Spots)	YES
Shelves	4
Type Of Shelves	Glass
Door Bins	3
Fridge Interior Drawers	2
Freezer Drawers	1
Evenlift Shelves	YES
Full Extension Shelves 90° Door Opening	YES
Full Extension Drawers 90° Door Opening	YES
Defrost Process	AUTOMATIC
Ice Maker With Water Filter	NO NO
Door Open Alarms	YES
Shopping Fridge	YES
Shopping Freezer	YES
Power Failure Alert	YES
Water Dispenser With Water Filter	NO

90 cm, FRIDGE AND FREEZER, 1T Model BUILT-IN

**DESIGNER® SERIE** 

### **PRODUCT DETAIL**







1D	1BD	3M
----	-----	----

D = doorBD = drawerM = separate microclimates

268
128
131
527
551
-

TECHNICAL DETAILS	
Absorbed power (W)	
Total absorbed current (A)	2
Voltage (V)	220-240V
Frequency (Hz)	50/60 Hz
Power Cord Length (mm)	2
Plug Type	Tipo F (Schuko) 16A IEC13
Climatic class	SN/T
Noise level (dB)	41
Refrigerant (gas)	R600a
Water connection / female attachment	

EFFICIENCY	
New Energy Label class	E
Energy consumption (kWh/year)	315
DIMENSIONS & WEIGHT	
Height of the product (closed weels) (mm)	2120
Adjustable feet height (mm)	25
Width of the product (mm)	912
Depth of Product without handle (mm)	620
Wall cavity height (mm)	2134
Wall cavity width (mm)	914
Wall cavity depth (mm)	630
Net Weight (kg)	209
Gross Weight (kg)	230
TEMPERATURE RANGES	
Climatic compartments	3
Compartment 1 / Upper temperature (°C)	from 2 to 8
Compartment 2 / Middle temperature (°C)	from -2 to 2
Low temp zone	NO
Compartment 3 / Low temperature (°C)	from -15 to -22
Dual zone	NO

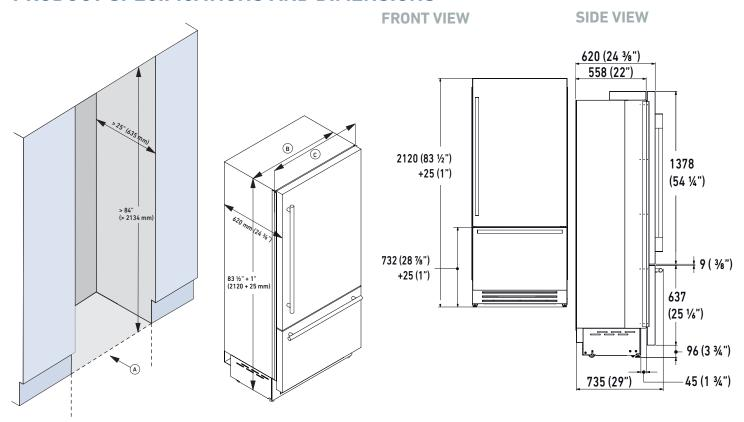
90 cm, FRIDGE AND FREEZER, 1T Model

**BUILT-IN** 

**DESIGNER® SERIE** 

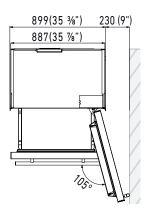
#### **PRODUCT SPECIFICATIONS AND DIMENSIONS**



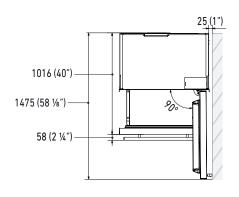


TECHNICAL DATA	
Niche Width <b>A</b> (mm)	914
Unit Width <b>B</b> (mm)	885
Unit Width with lateral frames <b>C</b> (mm)	912

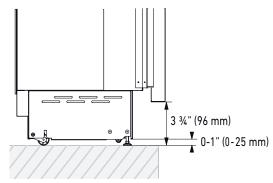
#### TOP VIEW, HINGE 105°



#### TOP VIEW, HINGE 90°



#### **PLINTH SIZE**





For installation specifications, please consult with Fhiaba. For optimum installation, we recommend using the actual product as the best guide.



Based on the adjustment of the feet and the height of the panel from the floor, the customer defines the perforated plinth to be installed on the equipment.

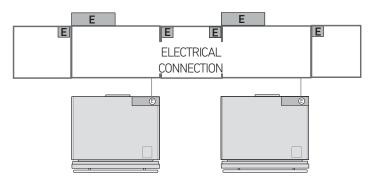
90 cm, FRIDGE AND FREEZER, 1T Model

**BUILT-IN** 

**DESIGNER® SERIE** 

#### **PRODUCT SPECIFICATIONS**

#### **Electrical Connection**



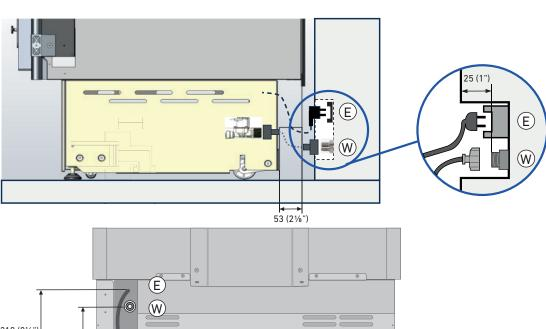


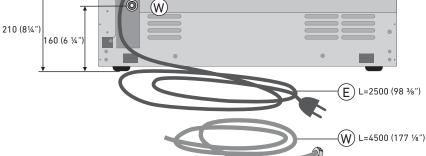
Electrical and water connections (if applicable) should be reachable without having to uninstall the appliance. If the connections must be made directly behind the appliance then it is recommended to recess those connections.

IMPORTANT: do not put the water shut-off valve behind the

Filaba

appliance where it will be inaccessible.





90 cm, FRIDGE AND FREEZER, 1T Model

**BUILT-IN** 

**DESIGNER® SERIE** 

#### **ACCESSORIES**



#### **ACCESSORIES**

- Stainless steel sides panels
- Joining kit
- Stainless steel portal for freestanding
- Extra lenght anti-tipping kit
- Anticondensation kit
- Double EvenLift shelves
- Cleaning kit
- FLD Fhiaba Link Device
- Front ventilation kit
- Painting
- 90° Door stop

For installation specifications, please consult with Fhiaba. For optimum installation, we recommend using the actual product as the best guide.

